

MOTOCAP

### This MotoCAP safety rating applies to:

Brand:	Bull'it
Model:	SR6 Oil Skin 17 Straight
Туре:	Pants - Denim
Date purchased:	26 August 2019
Sizes tested:	36 and 38
Gender:	Μ
Style:	All Purpose
Test code:	P19D09

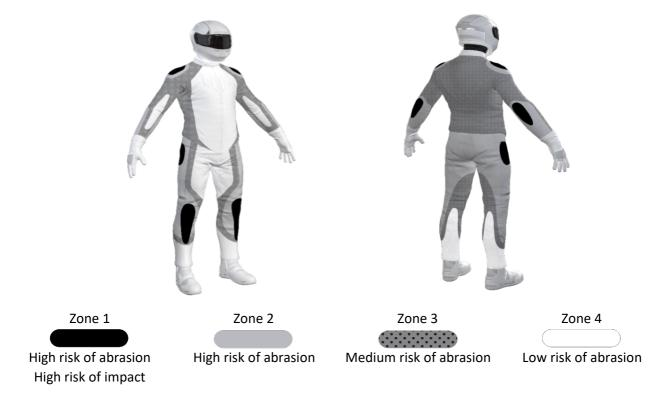
#### **Test Results Summary:**

	Rating	Score
MotoCAP Protection Rating	**	29.0
Abrasion	4/10	3.41
Burst	10/10	1189
Impact	1/10	0.0
MotoCAP Comfort Rating	***	0.490
Moisture Vapour Resistance		29.7
Thermal Resistance		0.242
Water resistance	N/A	N/A

This garment is not fitted with impact protectors. Pockets are provided at the knees and hips for aftermarket impact protectors. There are no vents to allow airflow movement through the garment.

### Jacket and Pants - Crash Impact Risk Zones

This diagram is a pictorial representation of the crash impact risk Zones.





### **Abrasion Resistance**

The garment was tested for abrasion resistance in accordance with MotoCAP test protocols. The table below shows the test results for time to abrade through all layers of the materials. Calculated for each sample by Zone, type and area coverage of each material as a proportion of that Zone.


#### **Details of materials used in garment:**

Material A:	Denim fabric shell, Vectran fabric layer and mesh inner liner
Material B:	Denim fabric shell with mesh inner liner
Material C:	Denim fabric shell

Zone	Coverage	Abrasion	Abrasion time for each test (seconds)					Average
	(%)	1	2	3	4	5	6	(seconds)
Zone 1 and 2	areas (High abra	asion risk)						
Material A	100%	5.70	4.41	4.38	5.79	4.54	3.53	4.72 A
Zone 3 area (l	Medium abrasio	n risk)						
Material A	30%	5.70	4.41	4.38	5.79	4.54	3.53	4.72 G
Material B	70%	0.85	0.72	0.68	0.94	0.57	0.63	0.73 P
Zone 4 area (I	Low abrasion ris	sk)						
Material B	50%	0.85	0.72	0.68	0.94	0.57	0.63	0.73 M
Material C	50%	0.56	0.59	0.53	0.67	0.42	0.45	0.54 <mark>M</mark>

Abrasion times are capped at a maximum of 10.00s.

The diagram below is a visual indication of the likely abrasion performance of the materials in each zone calculated from the data in the table above. The colour coding is based on the worst performing material in each zone.



High abrasion risk

Low abrasion risk

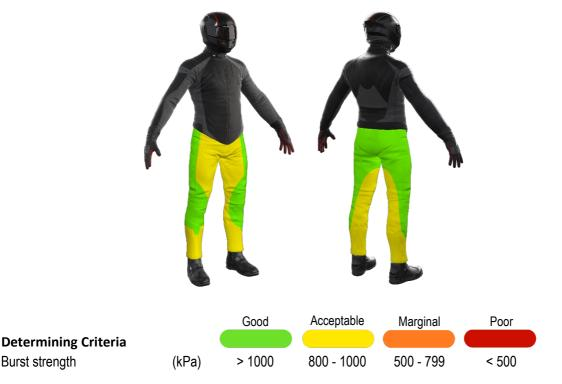


## **Burst Strength**

The garment's burst strength was tested in accordance with MotoCAP test protocols. The table below shows the burst pressure in kilopascals (kPA) for each sample tested by Zone and the average result for each zone.

Burst pressure	(kPA)						
Area	1	2	3	4	5	Average	
Zones 1 & 2	1778	1399	1359	1403	1424	1473	G
Zone EZ	874	1042	884	1285	1047	1026	G
Zones 3 & 4	856	1059	1023	830	961	946	A

The diagram below illustrates the burst strength results in terms of the likely performance of the garment in an impact and is a pictorial representation of the data from the table above.





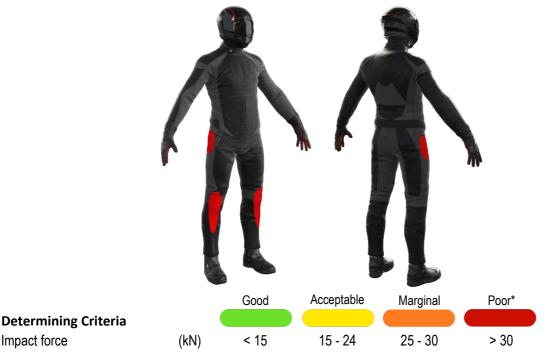
## **Impact Protection**

Impact Protector 3

This garment was not tested for impact protection as impact protectors were not provided with the garment. The table below shows the test results for each strike on each impact protector in kilonewtons (kN) and their area of coverage as a proportion (%) of the Zone.

Impact protector type	Knee	_		Нір	
Average force (kN)		P			Ρ
Maximum force (kN)		P			Ρ
Coverage of zone 1 area	0%			0%	
Coverage of zone after displacement	0%			0%	
Individual test results					
Impact force (kN) Knee	No impact prote	ctor present	Hip	No impact prot	ector present
Strike location A	В	С	Α	В	С
Impact Protector 1					
Impact Protector 2					

The diagram below is a visual indication of the likely performance of each impact protector calculated from the data in the table above. The colour coding is based on the worst performing score for average or maximium force for each impact zone.



\* Poor may also indicate that no impact protector, or impact protector pocket is present in the garment

Areas shaded black are not considered in the impact protection ratings.

Impact force



## **Thermal comfort**

The garment was tested for thermal comfort following the MotoCAP test protocols. The table below shows the moisture vapour resistance and the thermal resistance values obtained.

	1	2	Average
Moisture Vapour Resistance - R <sub>et</sub>	28.6	30.8	29.7
(kPam²/W)			
	1	2	Average
	I	2	Average
Thermal Resistance - R <sub>ct</sub>	0.242	0.243	0.242

## Water spray and rain resistance

This garment has not been advertised as water resistant so has not been tested for water spray and rain resistance.

# **Assessment Details.**

Brand	Bull'it
Model	SR6 Oil Skin 17 Straight
Туре	Pants - Denim
Date purchased	26 August 2019
Tested by	AMCAF, Deakin University
Garment test reference	P19D09
Rating first published	May 2020
Rating updated	1 October 2021